

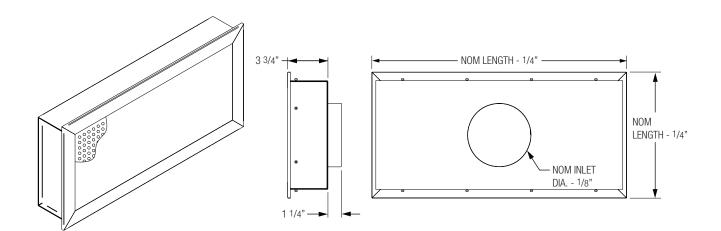
MANUAL - INSTALLATION

Displacement Flow Ceiling Diffuser DFC Series



DISPLACEMENT FLOW CEILING DIFFUSER

PRODUCT OVERVIEW



- 1) Fit DFC through an opening in T-Bar ceiling grid at a desired location (see Figure 1).
- 2) Rest DFC flush on T-Bar ceiling grid.
- 3) Screw safety cables onto corners of DFC unit and attach to structure (see Figure 2).
- 4) Attach supply duct into place (see Figure 2).

FIGURE 1 ▼

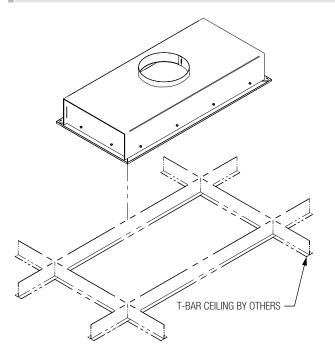
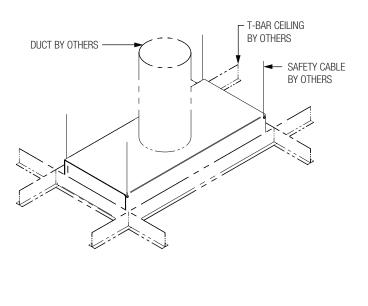


FIGURE 2 ▼



This document contains the most current product information as of this printing. For the most up-to-date product information, please go to priceindustries.com.

 $\hfill \ensuremath{\text{@}}$ 2018 Price Industries Limited. All rights reserved.

